International Academic Research Consortium Journals (IARCJ) International Journal of Agricultural Science and Technology



ISSN: 2360-9888. Volume 12, Issue 1 PP 131-143, July, 2024 DOI: 427251-452781-1222 arcnjournals@gmail.com https://arcnjournals.org

## HERITABILITY ESTIMATES OF GROWTH AND BODY WEIGHT CHANGES IN DOMESTIC PIGEONS (*Columba livia*) IN SEMI-ARID REGION OF NIGERIA

Maina, B. B.<sup>1</sup>, Mohammed, B. M<sup>2</sup>, Goni, B. L<sup>3</sup>, Zannah, B. B.<sup>4</sup>, and Hauwa, B<sup>5</sup> <sup>1,2,3&5</sup>Department of Agricultural Technology Federal Polytechnic Monguno, Borno State, Nigeria <sup>4</sup>Department of Animal Science, University of Maiduguri, Borno State, Nigeria

**Abstract**: The study was carried out to determined body weight of domestic pigeon squabs (Columba livia) and how they are affected by sex, shank colour and shank type and estimate their heritability at the Poultry unit of the Livestock Teaching and Research Farm of the Department of Animal Production Technology, Ramat Polytechnic Maiduguri, Borno State. A total of 50 pairs of parent pigeon were used to produce 428 squabs for the experiment. The birds were managed in monogamous pairs and fed with seeds, grains and crushed groundnut, with clean drinking water adlibitum in a group or combined feeding system. The data collected from the squabs were weights at hatch and at intervals of three days to 30 days. All the data were analysed using the General Linear Model (GLM) procedure of SAS computer package while the means were separated using Duncans Multiple Range Test. Heritability was estimated using the Mixed Model Maximum Likelihood Method. The results showed that the domestic pigeon squabs do exhibit a sexual dimorphism with the male squabs recording significantly (P<0.05) higher body weights at all ages. Pigeon squabs with intermediate red shank colour were significantly heavier (P<0.05) at all the ages. The estimates of heritability of body weight of domestic pigeon squabs were high and ranged from 0.48 to 0.99 from day old to 30 days of age. The heritability estimates increase with increased in age which indicates that selection for improvement of body weight can be achieved.

Keywords: Body Weight, Pigeon Squabs, Heritability, Shank Colour, Shank Type.

### **DESCRIPTION OF PROBLEM**

In Nigeria, poultry contributes significantly to the animal protein supply of the populace. The poultry population was put at 114.3 million comprising of 82.4 million chickens (11% of which was commercially raised) and 31.9 million other poultry which include pigeons, ducks, guinea fowls and turkeys (RIM, 1992). Pigeons have been one of man's closest associates for more than 4,000 years. They perform many useful functions and have many qualities that make them useful for laboratory and research purposes (Bennett, 2008). Some of the varieties have been selected for fancy colours and interesting forms. Others have been selected for their endurance and homing instinct (Bennett, 2008). Pigeons readily adapt themselves to living under a variety of conditions. Their diets is simple and are easily tamed, are normally free from objectionable

odours and the noises made by them are not loud or harsh. Therefore, it is an easy matter to keep pigeons in cities, towns or other urban locations (Janssens *et al.*, 2002). Pigeons require little space and can be obtained at reasonable cost. For these reasons pigeons enjoy considerable popularity among persons of all ages and walks of life (Pigeons control resource Centre, 2009).

The live body weight of any animal is an important variable that determines the market value of that animal. The exact time at which the animal is ready for slaughter can be assessed on the basis of its body weight and general development (Akanno and Ibe, 2006). Body weights are shown to be influenced by maternal effect or dominance effects or both, up to maturity as indicated by consistently higher heritability estimates from dam variance components as opposed to those from sire components (Adeyinka *et al.,* 2004).

Indigenous birds are a vital reservoir of gene resources and their conservation has a technical role related to the future development of the production system as well as a socio-cultural role (Camacho-Escobar *et al.*, 2008). Although, precise measurements of the productivity and biometry of the rural poultry is often complicated by the effects of indiscriminate crossbreeding which has taken place between them and the exotic strains (Oluyemi, 1989). Chineke *et al.*, (2002) reported that the relationship existing among body characteristics provide useful information on performance, productivity and carcass characteristics of animals and that these quantitative measures of size and shape are necessary for estimating genetic parameters in animal breeding programmes. Genetic analyses of traits of economic importance in poultry have been used extensively in monitoring the genetic variability of each line, where the estimates of the genetic parameters are indispensable in establishing the selection programs (Grosso *et al.*, 2010).

The estimation of genetic parameters is fundamental to quantify the magnitude of the variability and extension in which the desirable characters are inherited, in order to promote the planning and progress of an effective program of genetic improvement (Vencovsky and Barriga, 1992). Genetic parameters, such as heritability and genetic correlation are the most important consideration in determining appropriate animal evaluation methods. Crucial to the accuracy of breeding value and genetic parameter estimations is the availability of record and structure of the data (Nurgiartiningsih *et al.*, 2005). Knowing the degree of association between the characters is extremely valuable for the improvement strategies since it clarifies and quantifies the relationship between them, mainly when the selection of a character promotes changes in other correlated traits (Ramalho *et al.*, 2008). Effective selection necessarily includes the prediction of genetic values of the traits involved and might be obtained by estimating the components of the genetic and phenotypic variance (Cruz *et al.*, 2004). The genetic parameters would influence breeders' decision on the selection methods to be employed to achieve rapid genetic progress (Chineke and Adeyemi 2001).

## MATERIALS AND METHODS

## **Experimental Site**

The study will be conducted at the Poultry and Livestock Teaching and Research Farm of the Department of Animal Production Technology, Ramat Polytechnic Maiduguri of Borno State, Nigeria. Maiduguri the capital city of Borno State is located at latitude 11<sup>0</sup>51'North and longitude

13<sup>°</sup> 05' East and at an altitude of 354 m above sea level. Maiduguri has very short duration of rainy season (3-4 months) with about 645.9 mm/annum and a long dry season of about 8-9 months (MCN, 2018). The ambient temperature could be as low as 20° C during the dry cold season in December - January and as high as 44° C during the dry hot season in April and May. Relative humidity is 45% in August which usually lowers to about 5% in December and January. Day length also varies from 11 to 12 hours (Aliyu *et al.,* 2013).

## **Experimental Animals and their Managements**

A total of 200 pairs of parent's pigeon will be used to produce 800 squabs at 4 parities by each parent pair of pigeon for the experiment. The birds will be housed in shelters provided for protection against predators and harsh weather conditions in an intensive system. The parent pigeons of breeding age will be housed in wooden cage attached externally to the walls (open house type) usually in monogamous pairs or couples. They will be fed with seeds and grains, varying from wheat, millet, sorghum to crushed maize and kitchen scraps, two to four times daily. Clean drinking water will be provided *ad-libitum*.

## **Data Collection**

Using a 5000 g digital sensitive weighing scale, measurements on body weights will be individually collected at different intervals at hatch, 3, 7, 10, 14, 18, 21, 24, 27 and 30 days. Data will be collected both from the parents and the offspring. Pigeon normally lay two eggs about 40 hours apart, each egg will be given unique number (A for the first and B for the second in order of time of lay), eggs weight will be taken. The information to be collected from the parents are; plumage colour, shank type, shank colour, while the data to be collected from the offsprings are; weight at hatch, 3, 7, 10, 14, 18, 21, 24, 27and 30 days. Plumage colour, shank type, and shank colour of the offspring will be recorded and kept.

## Statistical analysis

The Data collected will be subjected to analysis of variance (ANOVA) using General Linear Models Procedure of SAS (version 9.0) to compute means (±standard errors), coefficient of variance and variance components using the variance component procedure (PROC VARCOMP).  $Y_{ijkl} = \mu$ + S<sub>i</sub> + D<sub>i</sub> + e<sub>iikl</sub>

Where  $Y_{ijkl}$  = Single observation.  $\mu$  = population mean  $S_j$  = (effect of sire (i = 1, 2, .....n))  $D_j$  = (effect of dam (k = 1, 2, .....n))  $e_{ijkl}$  = residual random error

## Heritability

The heritability (h<sup>2</sup>) of growth and body weight characteristics will be estimated using the inter class correlation method i.e sire and dam variance component according to Becker (1985). From  $\frac{4(\delta^2 s)}{\delta}$ 

sire variance components:  $h^2 = \frac{4(\delta^2 s)}{\delta^2 s + \delta^2 D + \delta^2 W}$ 

From dam variance components: 
$$h^2 = \frac{4(\delta^2 D)}{\delta^2 s + \delta^2 D + \delta^2 W}$$

From sire and dam variance components:  $h^2 = \frac{2(\delta^2 s + \delta^2 D)}{\delta^2 s + \delta^2 D + \delta^2 W}$ 

Where:  $\delta^2 s$  = the variance component for sire  $\delta^2 D$  = the variance component for dam  $\delta^2 W$  = the error variance component

Standard error (S.E) for heritability estimates will be approximated following the method of Dickerson (1969):

S.E. (h<sup>2</sup>) = 
$$\sqrt{\frac{\frac{2}{k_3^2} \left(\frac{ms^2s}{s-1} + \frac{ms^2D}{d-s}\right)}{4\delta^2 T}}$$
  
S.E. (h<sup>2</sup>) =  $\sqrt{\frac{\frac{2}{k_1^2} \left(\frac{ms^2s}{D-s} + \frac{ms^2E}{d-s}\right)}{4\delta^2 T}}$   
S.E. (h<sup>2</sup>) =  $\sqrt{\frac{\frac{2}{k_2^2} \left(\frac{ms^2s}{s-1+2} + \frac{ms^2D}{d-s+2}\right)}{4\delta^2 T}}$ 

Where:  $MS_s$  = Mean square of sire,  $MS_D$  = Mean square of dam,  $\delta^2 T$  = Total variance S = number of sire, D = number of dam, K<sub>1</sub> = number progeny per dam within sire K<sub>2</sub> = number progeny per dam, K<sub>3</sub> = number progeny per sire

The coefficients of K<sub>1</sub>, K<sub>2</sub> and K<sub>3</sub> will be determined by following formulae below:

$$K_{1} = \left(n..-\sum_{i} \frac{\sum n^{2}ij}{ni.}\right)/d. f \text{ (dams)}$$

$$K_{2} = \left(\frac{\sum i \sum_{i} n^{2}ij}{ni.} - \frac{\sum i \sum_{i} n^{2}ij}{n..}\right)/d. f \text{ (sires)}$$

$$K_{3} = \left(n..-\sum_{i} \frac{n^{2}i.}{ni.}\right)/d. f \text{ (sires)}$$

### **RESULTS AND DISCUSSION**

# Effect of sex, shank colour and shank type on body weight of domestic pigeon squabs at different ages

The effect of sex on body weights of pigeon squabs at various ages are shown in Table 1. Sex had significant (P<0.05) effect on body weights of domestic pigeon squabs at all ages. Males appear to have higher body weights than their female counterpart at all ages. This may indicate that there is sexual dimorphism in pigeons' body at all ages. This agrees with the report of Fajemilehin (2017) and Aliyu *et al.* (2017). Aliyu *et al.* (2017) who also reported that male squabs were significantly heavier (p<0.05) than their female counterparts in body weights at hatch, 7 through 28 days of age. The findings of Ibrahim and Akut (2007) also reported significantly heavier males than females at all ages. Ridho *et al.* (2021) also reported significant sex variation of body weight in

Ecotype Fulani chickens from day old to 20 weeks of age. The mean body weights ranged between 15.53 to 386.60 g in males and 14.84 to 370.53 g in females. In similar vein, Bhowmik *et al.* (2014) reported in Jalali pigeons at 3-day to 5-month of age as 37.19 to 339.40 g, for males and 26.16 to 310.19 g, for females. The mean values of body weights in this study were higher than those of Raji *et al.* (2017) who reported the mean body weights of domestic pigeon squabs at hatch to 28 days of age as 13.51 to 325.14 g for males and 12.73 to 313.45 g for females, respectively with no significant sex effect observed.

The effects of shank type on body weight of indigenous pigeon squabs are presented in Table 1. Two different shank types were recorded in the domestic pigeon population during the period of the study. These are; Unfeathered (64.1%) and Feathered (35.9%). The result shows that squabs with unfeathered shank type appeared to be heavier in body weight than the feathered shank squabs at all ages but no significant difference (P>0.05) in body weight at all ages among the pigeon squabs. The result of this study is in line with those of Ndiilokelwa (2011) who observed similarities in feathered and non-feathered shank in local chickens. However, variation in body weights with shank type appears to be haphazard showing no particular trend, that is, no shank type was out rightly superior to other in all ages of pigeon squabs. Thus, the feathered and unfeathered shank type had a similar genetic basis for their formation and is apparent from the activity of many of the same genes in the development of the both shank type. Indeed, shank type can quite readily switch to producing feathers rather than unfeathered shank, as seen in many of species of domesticated birds with feathered shank (Delker, 2015).

The effect of shank colour on body weight of pigeon squabs are presented in Table 1. Three different shank colours were recorded in the domestic pigeon population during the period of the study. These are; Light red (34.64%), Intermediate red (62.35%), and Dark red (3.01%). Pervez et al. (2016) and Bhowmik et al. (2014) observed that the shank colour of Jalali pigeons were red. The result shows that squabs with intermediate red colour shank had generally highest body weight (P<0.05) at all ages than those with light and dark Red shank colours. Oguntunji and Ayorinde (2014) observed that shank colour had significant effect on body weight of Muscovy ducks is in line with the present findings. Furthermore, Foluke et al. (2020) reported that genes responsible for light pigmentations (white and ash plumage patterns) influences expression of yellow shank in Muscovy ducks while the gene responsible for black plumage pattern influences expression of black and slate/grey shank colours in Muscovy ducks which corroborates the findings of Nordskog (1970) who showed that not only shank colouration genes are responsible for shank colour but also the plumage genotype. The author further stated that shank colour of birds with dark plumage is black or slate or grey (melanin) and that of light plumage is yellow (non-melanin). Variations observed in shank colour in this study could be due to monogamous pairing nature of indigenous pigeons with no indiscriminate mating among the birds or might probably be attributed to genetic differences in the inheritance of shank colour in this species.

## Body Weights Gains of Domestic Pigeon Squabs at Different Ages

The mean for body weights gains of pigeon squabs at various ages are shown in Figure 1. The gain from day old to 30 days 15.51, 46.35, 64.83, 61.53, 61.40, 47.20, 4.21, 20.68, 19.49 and 22.45 g, respectively. The result is similar to the mean body weight gain reported by Is-haq (2019) who reported weekly gains from 1, 2, 3 and 4 weeks as 134.666, 66.786, 43.274 and 4.286g,

respectively. Ashraful, (2013) also reported that the mean body weight gain of Jalali pigeon in India at 3, 15 and 30 days of age were 31.68, 193.85 and 225.53 g, respectively. It was evident that the mean body weights of pigeon squabs remarkably increased as the squabs advanced in age up to 14 days and begin to slow down gradually thereafter. Squabs have a faster rate of relative growth (0.1466 to 0.1945 g/d) compared to other domesticated poultry species such as chicken (0.0450g/d) and quail (0.077 to 0.097 g/d) as reported by Sales (2003).This is probably achieved by regurgitation of a white, slimy, caseous material formed by the desquamation of the epithelial cell structure in the parent for nutrition of the young. Its formation is controlled by prolactin. As a food of young pigeon, the crop milk consists of 75% water, 12.5% protein, 2.5% non-protein, 8.5% lipid and 1.5% minerals (Is-haq2019). In addition, it contains all the essential amino acids, fatty acids and gamma globulins, vitamins, mineral and trace minerals. Carbohydrates are present only in small amount. Crop milk is essential for squab and cannot be replaced by other material, at least not during the first six days of life. Both male and female pigeons (*Columba livia*) possess the ability to produce the complete nutrient substance for the nourishment of their young (Mohammed *et al.*, 2014).

The mean for body weights gains of pigeon squabs at various ages by sex are shown in Figure 2. Pigeon squabs had faster growth rate for both male and female but the rate slows down with age from 18 to 30 days. In all, overall weight gains of male squab were higher than female squab. Ishaq (2019) reported higher weight gain for than female pigeon squabs from day old to 4 weeks of age. Faraji Arough *et al.* (2019) reported variation of weight gains between male and female chicken from hatch to 20 weeks of age where male appear to have higher weight gain than their female counterpart. Similarly, Oguntade *et al.* (2020) reported weight gain from day old to ten weeks with the male consistently showing higher weight gain than the female chickens. The differences in body weight between sex could be attributed to more efficient feed conversation of the male than the female (Is-haq, 2019). Further factors in the sexual dimorphism could be attributed to sex hormones that is responsible for greater muscle development in males than females. In addition, all sexually dimorphic species, males appear to be larger in size and more conspicuous compared to their female counterparts. This may be ascribed to sex hormones which may promote larger muscle development in males than in females or could probably be attributed to hatching weights which male appear to have higher weight at hatch than females.

## Heritability estimates of body weight and body measurements

Heritability estimates of body weight at different ages are presented in Table 2. The current estimates of heritability, which were generally high (0.48 to 0.99), could indicate the possibility to conduct a selection program to improve body weight in pigeon. Daikwo *et al.* (2017) reported Heritability estimates of body weight at Hatch weight, 1 week, 2week, 3 week, 4 week and mature bodyweight of 0.51, 0.24, 0.28, 0.33, 0.57, 0.44, 0.41 and 0.38 respectively. Heritability estimates for body weight at 1-week and 4-week of age were similar to the estimates reported by (Aggrey and Cheng 1992). Mignon-Grasteau *et al.* (2000) reported heritability of Body Weight at Week 4 for three different lines of pigeon were 0.53, 0.46 and 0.60 respectively. Similarly, Momoh *et al.* (2013) also reported the heritability estimates of body weights at hatch (0.52) and matured age (0.46). Adeyinka *et al.* (2004) reported moderate heritability for body weight at 56 days of age and finally suggested that selection for body weight at this age will improve body weight in

subsequent generations. Narinc *et al.* (2013) reported heritability of body weight of Japanese quail at 5 weeks of age was 0.36. Manjula *et al.* (2018) reported heritability estimates for body weight of Korean native chicken population were 0.458, 0.266, 0.161, 0.233, 0.088, 0.058, 0.042 and 0.128.

Increasing heritability estimates with age advanced observed in this study is line with report of Ahmed et al. (2022). Similar observation was noted by Momoh et al. (2013) in pigeon. However, this observation is contrary to the findings of Saatci et al. (2002), Daikwo (2011) in Japanese quails and Manjula et al. (2018) in the Korean native chicken population that heritability estimates of body weight traits exhibited a decreasing trend with increasing age. The differences in heritability values could be as a result of different populations and methods of computation applied in their studies. The high heritability with low standard error estimates of body weight obtained in this study indicated that improvement in these traits could be rapid using mass selection procedures. Peters (2000) reported that the amount of genetic variance in any population is largely a function of the level of selection that has taken place in that particular population as selection depletes additive genetic variance. Inbreeding as a mating system also reduces genetic variance. Increase in genetic variance reduces environmental variance with a consequential effect on numerical values of heritability (Getabalar et al., 2019). The high heritability at all ages in present study indicates that there is high genetic variability relative to phenotypic variability among the domestic pigeon squabs and selection for trait of interest may result in any appreciable improvement.

SEX			SHANK COLOUR			SHANK TYPE	
Age	Male	Female	Light Red	Intermediate	Dark Red	Feathered	Unfeathered
(Days)				Red			
0	17.10 ±0.39 <sup>a</sup>	13.92±0.35 <sup>b</sup>	15.43±0.16ª	15.64±0.12 <sup>a</sup>	14.26±0.51 <sup>b</sup>	14.256 ±0.35	14.498±0.42
3	67.80±1.97ª	55.92±1.89 <sup>b</sup>	57.85±0.81 <sup>b</sup>	64.19±0.61ª	55.87±2.66 <sup>b</sup>	58.112±1.77	59.734±2.13
7	134.96±4.15 <sup>a</sup>	118.42±3.98 <sup>b</sup>	120.46±1.60 <sup>b</sup>	131.26±1.21ª	114.22±5.29 <sup>b</sup>	117.00±3.73	121.94±4.50
10	199.11±5.77ª	177.33±5.54 <sup>b</sup>	180.56±2.32	185.00±1.75	193.90±7.67	175.57±5,19	182.14±6.25
14	264.28±7.39 <sup>a</sup>	234.96±7.08 <sup>b</sup>	239.71±2.83 <sup>b</sup>	256.73±2.13 <sup>a</sup>	235.35±9.34 <sup>b</sup>	231.48±6,64	237.26±8.00
18	332.78±8.80 <sup>a</sup>	260.86±8.44 <sup>b</sup>	284.27±3.34 <sup>b</sup>	305.03±2.51 <sup>a</sup>	285.00±11.00 <sup>b</sup>	265.24±7.91	270.84±9.53
21	314.30±8.08 <sup>a</sup>	287.74±8.75 <sup>b</sup>	288.60±3.14 <sup>b</sup>	309.83±2.37 <sup>a</sup>	290.13±10.37 <sup>b</sup>	282.56±7.26	291.24±8.75
24	332.94±7.95 <sup>a</sup>	310.48±7.85 <sup>b</sup>	309.77±3.15 <sup>b</sup>	330.54±2.37 <sup>a</sup>	313.09±10.39 <sup>b</sup>	304.69±7.36	311.30±8.88
27	360.16±7.85ª	322.22±7.59 <sup>b</sup>	329.60±3.12 <sup>b</sup>	350.15±2.35 <sup>a</sup>	330.52±10.29 <sup>b</sup>	320.82±7.85	328.89±8.57
30	386.07±7.59ª	341.21±7.22 <sup>b</sup>	354.30±3.12 <sup>b</sup>	371.57±2.35ª	354.00±10.28 <sup>b</sup>	343.21±6.82	350.16±8.22

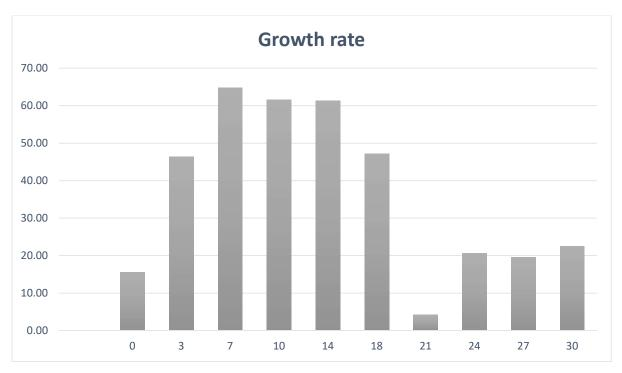
Table 1: Mean ± SE of body weights (g) by sex, shank colour and shank type of pigeon squabs

SE= Standard error *ab*= *means* within a row subset bearing different superscripts are statistically significant (*p*<0.05).

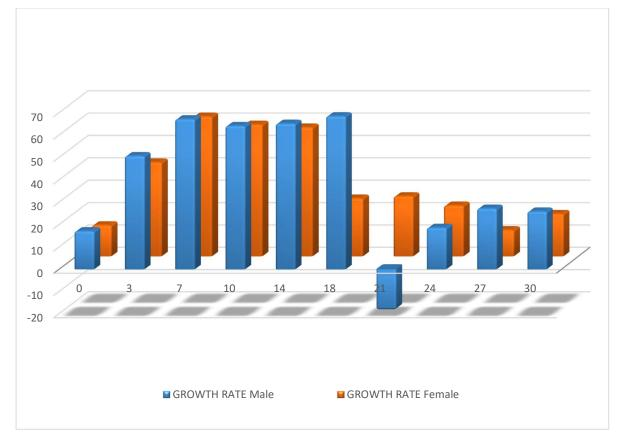
Age (Days)	h <sup>2</sup>	S.E (±)
0	0.48	0.11
3	0.78	0.11
7	0.99	0.03
10	0.99	0.03
14	0.99	0.03
18	0.99	0.03
21	0.99	0.03
24	0.99	0.03
27	0.99	0.03
30	0.99	0.03

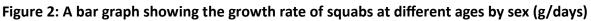
Table 2: Heritability estimate ± SE of body weights (g) of domestic pigeon squabs at different	
Age.	

SE= Standard error h<sup>2</sup>= Heritability









## Conclusion

The sexual dimorphism which was in favour of males was noticed at all ages for body weight of the domestic pigeon squabs. There was a shank colour variation on body weight of domestic pigeon squabs at all ages but variation in body weights with shank type appears to be haphazard showing no particular trend. Heritability estimates of growth traits were high at all stage of growth and increases with increase in age.

## References

- Adeyinka, I.A, Adejoh, E.A., Abubakar, B.Y., Sekoni, A. A. and Abeke, F.O. (2004). Genetic parameter estimates of body weights and linear measurement in a population of naked neck broiler chickens. *Proceedings of the 29th Annual Conference Nigerian Society for Animal Production* (NSAP) 29: 40- 45.
- Aggrey, S. E., and Cheng, K.M. (1992). Estimation of genetic parameters for body weight traits in squab pigeons. *Genetics Selection Evolution*.24(6):553-559.
- Ahmed O., Bahie El-Deen M., Abaza I. M and Abou Khadiga G. (2022). Productive performance of three strains of pigeons (Columba livia domestica) under egyptian conditions. *Egyptian Poultry Science Journal Egypt.* Vol. (42) (IV): 579-592. http://www.epsj.journals.ekb.eg/

- Akanno, E.C. and Ibe, S.N. (2006). Prediction of body weight of the rabbit at different stages of growth using linear body measurements. *Nigerian Journal of Animal Production*, 33:3-8.
- Aliyu, J. (2013). Productivity assessment of four strains of indigenous chicken in a semi-arid region of North-Eastern Nigeria. Ph.D. thesis, Department of Animal Science, University of Maiduguri, Maiduguri, Nigeria.
- Aliyu, J., Amin, A. B., Ibrahim, A. A. and Zanna, B. B. (2017). Repeatability estimates of body weight of pigeon squabs in a semiarid region of Nigeria. *Dutse Journal of Agriculture and Food Security (DUJAFS)*, 4(2): 192-195.
- Becker, WA. (1985). Manual of quantitative genetics. Academic Enterprises, Pullman, Washington, 4th Edition.
- Bennett, J. (2008). "Fanciers flock to pigeon paradise" (web article). The blackpool Gazette. Retrieved 2008-02-13.
- Bhowmik, N., Mia, M. M. and Rahman, M. A. (2014). Morphometric measurements, productive and reproductive performance of jalali pigeon. *Department of Genetics and Animal Breeding, Faculty of Veterinary and Animal Science, Sylhet Agricultural university of sylhet,* 3100, Bangladesh.
- Chineke, C.A. and Adeyemi, A. (2001). Estimate of heritability of weaning and post weaning body measurements in domestic rabbit. *Proceedings of the 27th Annual Conference of the Nigeria Society for Animal Production.* Pp. 23.
- Chineke, C. A., Agaviezor, B., Ikeobi, C. O. N. and Ologun, A. G. (2002). Some factors affecting body weight and measurements of rabbit at pre and post weaning ages. *Proceedings of the 27th Annual Conference of the Nigeria Society for Animal Production.* March 17<sup>th</sup>-27<sup>th</sup> 2002. Pp. 1-3.
- Cruz, C.C.V., da Costa, A.C.A., Henriques, C.A. and Luna, A.S. (2004). Kinetic modeling and equilibrium studies during cadmium biosorption by dead *Sargassum sp. Biomass Bioresource Technology*, 91(3) 249–257.
- Daikwo, S. I., Dike, U. A. andOgah, D. M. (2017). Genetic parameters of bodyweight and egg traits in the domestic pigeon. *Asian Research Journal of Agriculture (ARJA), 7(2): 1-5, Article no.ARJA.38071.*
- Daikwo, I. S. (2011). Genetic Studies on Japanese Quail (Coturnix coturnix japonica) in a Tropical Environment. *Ph.D. Thesis, College of Animal Science, University of Agriculture Makurdi, Nigeria.* 167pp.
- Fajemilehin S. O. K. (2017). Phenotypic Characteristics of Pigeons (Columbia livia var domestica) found in Rain Forest Zone of Nigeria. World Journal of Research and Review (WJRR) ISSN:2455-3956, Volume-4, Issue-5, May 2017 Pages 30-35.

- Faraji- Arough, H., Rokouei, M., Maghsoudi, A. and Mehri, M. (2019). Evaluation of Non- Linear Growth Curves Models for Native Slow-growing Khazak Chickens. *Journal of Poultry Science*, 7(1): 25-32.
- Foluke, E. S. O. Charles A. A., Opeyemi A. Y. and Abiola J. A. (2020). Phenotypic, Physiological and Blood Profile Characterization of Muscovy Ducks (Cairinamoschata) In North Central Nigeria. *Genetics and Biodiversity Journal*, 4 (1), 30-39. <u>http://ojs.univ-tlemcen</u>. dz/index.php/GABJ
- Getabalew, M., Alemneh, T. and Akeberegn, D. (2019). Heritability and its Use in Animal Breeding. International Journal of Veterinary Science and Technology, 3(11):001-005.
- Grosso, J.L.B.M., Balieiro, J.C.C., Eler, J.P., Ferraz, J.B.S., Mattos, E.C. and Filho, T.M. (2010). Comparison of different models to estimate genetic parameters for carcass traits in a commercial broiler line. *Genet Mol. Res.*, 9(2): 908–918.
- Ibrahim, T. and Akut, P. K. (2007). Growth pattern of pigeon squabs in Bauchi metropolis, Nigeria. Animal Production Research Advances, 3(1):52-54.
- Ishaq, N. (2019). Phenotypic and Morphological Characterization of Domestic Pigeon (Columba Livia Domestica) Recourses in the Northern of Ghana. *An MPhil dissertation submitted to the Department of Animal Science, Faculty of Agriculture, University for Development Studies.* 127pp.
- Janssens, G.P.J., Abd-Ellah, A.M., Hesta, M., Millet, S. and De Wilde, R.O.M. (2002). The influence of L-carnitine on nutrient retention in pigeons (*Columba liviadomestica*) fed corn or peas. *In: Proceedings of the Joint Nutrition Symposium*, August 21-25, Antwerp, Belgium, Pp. 91.

Manjula, P. Hee-Bok P., Dongwon S., Nuri C., Shil J., Sung J. A., Kang N. H., Bo S. K., and Jun-Heon L., (2018). Estimation of heritability and genetic correlation of body weight gain and growth curve parameters in Korean native chicken *Asian-Australas Journal Animal Science, Vol. 31, No. 1:26-31* https://doi.org/10.5713/ajas.17.0179 pISSN 1011 2367 eISSN 1976-5517.

- MCN, (2018). Maiduguri Climate Normals: 1961 1990: National Oceanic and Atmospheric Administration.*ftp//ftp.atdd.noaa.gov/pub/GCOS/WMO-Normals/Table/REGI/NI/65082.TXT*, Retrieved 25 July 2018.
- Mignon-Grasteau, S., Lascure, L., and Beaumont, C. (2000). Genetic parameters of bodyweight and prolificacy in pigeons. *Genetic Selection Evolution*, 32:249-440.
- Mohammed, A. Al-Gamal (2014). Blood Biochemical Profile of Young and Adult Racing Pigeons (Columba livia domestica) in Egypt. *Middle East Journal of Applied Sciences* 4(3): 528-538.
- Momoh, O. M., Anebi, P. E. and Carew, S. N. (2013). Heritability estimates and phenotypic correlations of body and egg traits of domestic pigeon (*Colombalivia domestica*) reared

on-station in Benue State of Nigeria. *Research opinions in Animal and Veterinary Sciences*, 3(10):370-373.

- Narinc, D., Aksoy, T., Karaman, E., Aygun, A., Firat, M. Z. and Uslu, M. K. (2013). Japanese quail meat quality: Characteristics, heritabilities, and genetic correlations with some slaughter traits. *Journal of Poultry Science*. 92:1735–1744.
- Ndiilokelwa Patricia Petrus (2011). Characterisation and Production Performance of Indigenous Chickens in Northern Namibia Regions. A dissertation submitted in fulfilment for the requirements for the degree of doctor of philosophy in Animal Science of the University of Namibia.
- Nordskog, A.W. 1970. Inheritance of shank and plumage color in the Fayoumi breed. *Poultry Science*, 49: 1735–1737.
- Oguntunji A.O. and Ayorinde K.L. (2014). Phenotypic characterization of the Nigerian Muscovy Ducks (Cairinamoschata) *Animal Genetic Resources*, page 1 of 9. Food and Agriculture Organization of the United Nations, doi:10.1017/S2078633614000472.
- Oguntade, D.O., B.M. Ilori, T. Oyeniyi, and S.O. Durosaro. (2020). Repeatability Estimates of Body Weight and Linear Body Measurements of Improved Indigenous and Exotic Meat Type Chickens Reared in the Tropics". *Pacific Journal of Science and Technology*, 21(1):230-238.
- Olawumi, S.O. and Fagbuaro, S.S. (2011). Productive performance of three commercial broiler genotypes reared in the derived savannah zone of Nigeria. *International journal of Agricultural Research,* 6: 798-804.
- Parvez, M. N. H., Akter, M. T. D. and Sarder, M. J. U. (2016). Phenotypic Characteristics and Biometrical Study on Different Breeds of Pigeon in Northern Bangladesh. *Journal Veterinary Medicine.* 14 (2): 135-139 ISSN: 1729-7893 (Print), 2308-0922 (Online).
- Peters, S. O. (2000). Genetic variation in the reproductive performance of indigenous chicken and growth rates of its pure and half bred progeny. *M.Sc. Thesis. Department of Animal Breeding and Genetics, University of Agriculture, Abeokuta.* Pp 120.
- Pigeon Control Resource Centre (2009). Everything there is to know about the pigeon Independent. solutions for Pigeon Control problems Unit 4 Sabre Buildings, Sabre Close Heathfield Industrial Estate Newton Abbot TQ12 6TW T. 01626 835055.
- Raji, A.O., Aliyu, J., Duwa, H. and Alphonsus, (2017). Ccomparison of three non-linear functions for describing growth curves of feral pigeons (*Columbia livia*) *Journal of Forest*
- Science Environment, 2 (1): 46 51. Available at www.jfseunimaid.com.ng &www.unimaid.edu.ng.

Ramalho, F.S., Mezzomo, J. Lemos, W. P., Bandeira, C.M., Malaquia, J.B. and Silva, J.P.S. (2008). Reproductive strategy of podisusnigrispinus females under different feeding intervals. *Phytoparasitica*, 36:30-37.

- Saatci, M., Dewi I., Aksoy R., Kirmizibayrak T. &Ulutas Z. (2002). Estimation of genetic parameters for weekly Live weight in one to onesire and dam pedigree recorded Japanese quail. *Proceedings of the 7th World Congress on Genetics Applied to Livestock Production, Paris, France*. p20.
- Sales, J., and Janssens G.P.J. (2003). Nutrition of the domestic pigeons (Columba livia domestica). World Poultry Science Journal, 22:1-232.
- Vencovsky, R. and Barriga, P. (1992). GenéticaBiométrica no FitomelhoramentoRibeirão Preto, Brasil: Sociedade Brasileira de Genética. 496p.